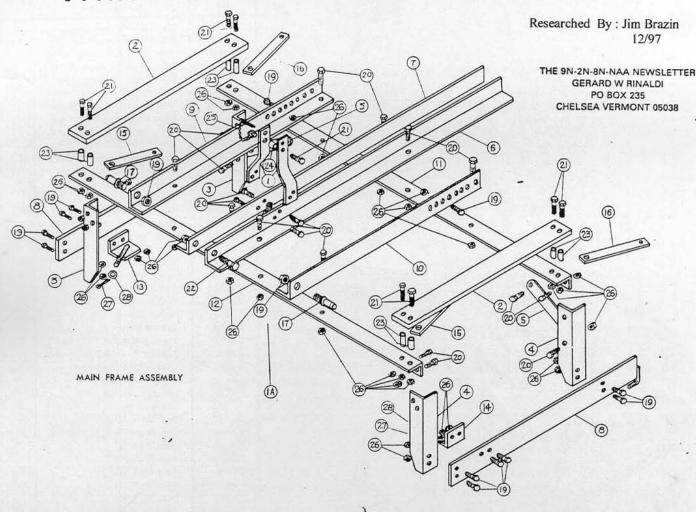
LOVE LIFT TANDEM DISC HARROW

PARTS LIST FOR MODEL LD-9

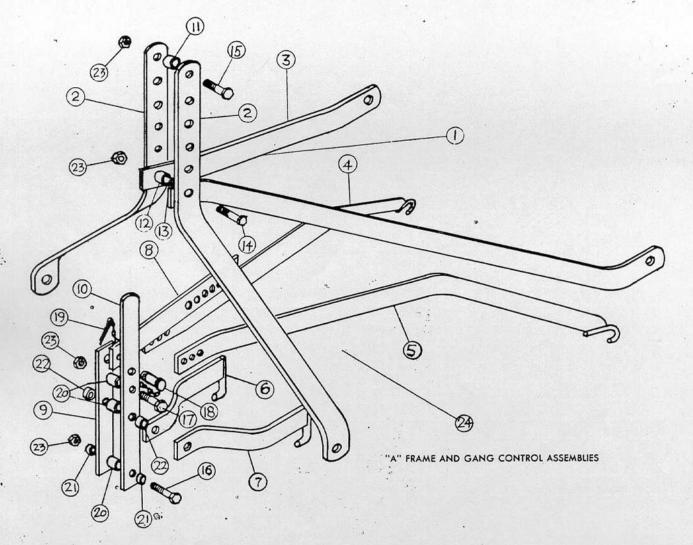


REF. PART NO. NO.		DESCRIPTION	NO. REQUIRED	REF.	PART NO.	DESCRIPTION	NO. REQUIRED	
		Main Frame Assembly	1.	14	D 51350 L	Front Pivot Assembly (Left)		
1	D 50025	Adjusting Bracket	2	15	D 51375	Front Gang Stabilizer	2	
2	D 50075	Top Side Plate	2		*D 51385	Front Gang Stabilizer	2	
3	D 50100 R	Frame Upright (Right)	2	16	D 51400	Rear Gang Stabilizer	2	
4	D 50100 L	Frame Upright (Left)	2		*D 51405	Rear Gang Stabilizer	2	
5	D 50300	Upright Brace	2	17	D 1975	Pull Pin	2	
6	D 50325	Left Center Angle	1	18	LN 780	Hex Nut 1/8"	2	
7	D 50330	Right Center Angle	1	19	705 C	Hex Capscrew 7/6" x 1 1/4"	14	
8	D 50450	Side Plate Assembly	2	20	704 C	Hex Capscrew 7/6" x 1"	22	
	*D 50451 R	Side Plate Assembly	1	21	707 C	Hex Capscrew 7/6" x 1 3/4"	9	
	*D 50451 L	Side Plate Assembly	1	22	715 C	Hex Capscrew 7/6" x 334"	1	
9	D 50400 R	Lift Angle (Right)	1	23	D 2366	Spacer 7/6" x 7/6"	8	
10	D 50400 L	Lift Angle (Left)	1	24	D 2376	Spacer 7/6" x 9/6"	1	
11	D 50425	Cross Angle Rear	1	25	D 2750	Chevis Pin Chain	1	
12	.D 50435	Cross Angle Front	1	26	716 LN	Hex Lock Nut 7/6"	46	
	*D 50545	Cross Angle Front	1	27	D3165	Colter Key	2	
13	D 51350 R	Front Pivot Assembly (Right)	1	28	580 W	Washer 5/8"	2	

^{*} NOTE—On 5' Models manufactured after July 15, 1950 these special parts are required.

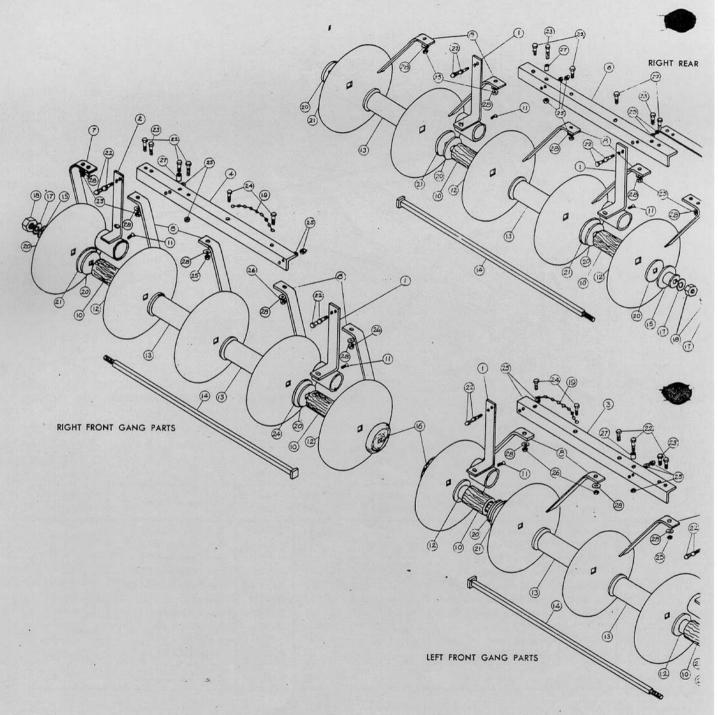
GIVE PART NUMBER AND DESCRIPTION WHEN ORDERING

LOVE TRACTOR, INC. EAU CLAIRE, MICHIGAN



REF. NO.	PART NO.	DESCRIPTION	NO. REQUIRED	REF.	PART NO.	DESCRIPTION	NO. REQUIRED
1	- D 50550	"A" Frame Assembly	1	13	D 2058	Spacer 5/8" x 7/8"	-1
2	D 50500	"A" Frame Upright	2 .	14	513 C	Hex. Capscrew 5/8" x 31/4"	1
3	D 50525	"A" Frame Rear Brace	2	. 15	712 C	Hex. Capscrew 1/4" x 3"	1
4	D 2200 R	Rear Gang Control (Right)	1	16	715 C	Hex. Capscrew 1/6" x 33/4"	1
5	D 2200 L	Rear Gang Control (Left)	1	17	711 C	Hex. Capscrew 1/6" x 23/4".	1
6	D 2350 R	Front Gang Control (Right)	_ 1	18	D 2265	Chevis Pin	1
7	D 2350 L	Front Gang Control (Left)	. 1	19	D 2750	Chevis Pin Chain	1
8	D 50125	Adjusting Control	1	20	D 2776	Spacer 7/6" x 15/6"	3
9	D 50225	Adjusting Lever	1	21	D 2376	Spacer 7/6" x 9/6"	2
10	D 50275	Adjusting Handle	1	22	D 2366 .	Spacer 7/6" x 7/6"	2
11	D 2326	Spacer 7/6" x 1 7/6"	1	23	716 LN	Hex. Lock Nut %6"	4
12	D 2078	Spacer 1/8" x 1/8"	1	24	D 50650	Gang Control Assembly	1

www.ntractorclub.com

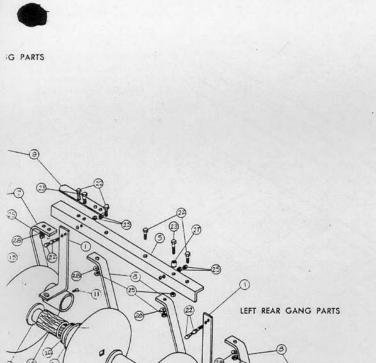


www.ntractorclub.com

FRONT AND REAR DISC GANG PARTS

REF. NO.	PART NO.	DESCRIPTION	NO. REQUIRED 5' 61/2' 8' 9			
1	D 51050			6,90		9
2	D 51150	Gang Upright Assembly Gang Upright Assembly	6	6	6	10
3	D 51130	Front Gang Top Angle (Left)	2	. 2	2	2
,	D 51125	Front Gang Top Angle (Left)	1			
	D 51525	Front Gang Top Angle (Left)		1		
	D 51725	Front Gang Top Angle (Left)			1	
4	D 51180	Front Gang Top Angle (Right)	1			1
	D 51175	Front Gang Top-Angle (Right)	1	1		
	D 51575	Front Gang Top Angle (Right)			1	
	D 51775	Front Gang Top Angle (Right)				1
5	D 51080	Rear Gang Top Angle (Left)	1			
•	D 51075	Rear Gang Top Angle (Left)	1	1		
	D 51625	Rear Gang Top Angle (Left)			1	
	D 51825	Rear Gang Top Angle (Left)			- 1	1
6	D 51110		1			-
	D 51110	Rear Gang Top Angle (Right)	1	1		
	D 51100	Rear Gang Top Angle (Right)		-1	1	
	D 51875	Rear Gang Top Angle (Right)			,	1
7	D 51475	Rear Gang Top Angle (Right)	4	4	4	4
8		Scraper Blade	12	16		24
9	D 51500	Scraper Blade	2		20	
7	D 51325	Rear Depth Plate	2	2	2	2
0	D 51330	Rear Depth Plate	8			12
1	D 3567	Wood Bushing	8	8	8	12
2	D 3575	Grease Fitting	8	8	8	12
4	D 4050	Bearing Assembly 3/8" Axle		8	8	12
	D 4052	Bearing Assembly 1 1/8" Axle .	8	8	8	12
3	D 4350	Spacer Spool Assembly			10	
	- 10-0	√s″ Axle	4	8	12	1.2
-	D 4352	Spacer Spool Assembly	1			
		1 ⅓" Axle	4	8	12	12
4	D 4445	Axle Shaft 1/8"	4			
	D 4465	Axle Shaft 1 1/8"	4			
	D 4446	Axle Shaft 1/8"		4		
	D 4466	Axle Shaft 1 1/8"		4		
	D 4448	Axle Shaft 1/8"			4	
	D 4468	Axle Shaft 1 1/8"			4	
	D 4469	Axle Shaft 1 1/s"	00/2			4
5	D 4778	Nut End Washer 7/8"	4	4	4	
,	D 4798	Nut End Washer 1 1/8"	4	4	4	4
6	D 4378	Bumper Washer 1/8"	2	2	2	
_	D 4398	Bumper Washer 1 1/8"	2	2	2	. 2
7	D 4777	Nut Lock 1/8"	4	4	4	
	D 4797	Nut Lock 1 1/8"	4	4	4	4
8	D 780 NC	Axle Nut 1/8"	4	4	4	
.	1005 NC	Axle Nut 1 1/3"	4	4	4	4
9	D 3650	Chain Assembly	2	2	2	2
20	D 4275 A	Drive Washer 1/8"	14	14	14	340
	D 4295	Drive Washer 11/2"	14	14	14	18
1	D 4275 A	Drive Washer 1/8"	10	10	10	
	D 4265	Drive Washer 1 1/8"	10	10	10	14
2	705 C	Hex Capscrews 7/6" x 1 1/4"	26	30	34	38
3	706 C	Hex Capscrews 7/6" x 1 1/2"	6	6	6	6
24	507 C	Hex Capscrews 1/6" x 1 3/4"	4	4	4	4
5	716 LN	Hex Nut 1/16"	32	36	40	44
6	516 LN	Hex Nut 5/6"	4	4	4	4
7	D 2366	Spacer 7/16" x 7/16"	4	4	4	4
8	716 W	Flat Washer 1/16"	16	20	24	28
	D 4612 B	Disc Blade 16" Reg. 1/3" Axle	16	20	24	
	D 4612 BC	*Disc Blade 16" C.O. 1/8" Axle	-			
	D 4612 D	Disc Blade 16" Reg. 11/8" Axle	16	20	24	. 28
	D 4612 DC	*Disc Blade 16" C.O. 11/8" Axle	1500			
	D 4811 B	Disc Blade 18" Reg. 1/8" Axle	16	20	24	
	D 4811 BC	*Disc Blade 18" C.O. 1/8" Axle	100			
	D 4811 D	Disc Blade 18" Reg. 1 1/s" Axle	16	20	24	28
	D 4811 DC	*Disc Blade 18" C.O. 1 1/2" Axle		2000		
	D 4209 D	Disc Blade 20" Reg. 1 1/s" Axle	16	20	24	28
	D 4209 DC	*Disc Blade 20" C.O. 1 1/s" Axle				
	D 4229 D	Disc Blade 22" Reg. 1 1/s" Axle				

Disc Blade 22" Reg. 1 1/4" Axle



EAU CLAIRE, MICHIGAN

LOVE LIFT TANDEM DISC HARROW

Parts List for Model LD-9 (Prices subject to change without notice)

August 23, 1950

507-C 513-C 516-LN 530-W 705-C 705-C 706-C 706-C 711-C 712-C 716-LN 716-W 780-LN 780-NC 1005-NC	.12 .20 .03 .04 .05 .07 .08 .01 .00 .00 .00 .00 .00 .00 .00 .00 .00	D-4275-A D-4295 D-4350 D-4352 D-4358 D-4358 D-4358 D-4456 D-4468 D-4468 D-4612-D D-4612-D D-4777 D-4778 D-4777 D-4778 D-4777 D-4778 D-4811-D D-4811-D D-50050 D-50100-H D-5025 D-5025 D-50275	20 20 10 10 10 10 10 10 10 10 10 10 10 10 10	D-50435 D-50451-R D-50451-L D-50500-A D-50525 D-50550 D-50550 D-51050 D-51000 D-51100 D-511100 D-51125 D-51130 D-51130 D-51130 D-51350-R D-51350-R D-51350-R D-51350-L D-51375 D-51385 D-51385 D-51365 D-51505 D-51505 D-51505 D-51505 D-51505	54,55,50,000,000,000,000,000,000,000,000
D-2776 D-3165 D-3567	.06 .01 .90* .20	D-50100-R D-50100-L D-50125	1.30 1.30 1.15	D-51475 D-51500 D-51525	.85 .70 3.75